







'Empowering Our Communities'

Guidebook for Youth Professionals and Workers



CONTACTS:

JUGEND FÜR EUROPA

YOUTH LINE GERMANY:

HTTPS://YOUTH-LINE.ORG/

INSTAGRAM

FACEBOOK

LINKEDIN

E-MAIL: YOUTHLINE.DE@GMAIL.COM







Guide was created during the Training Course project "Empowering our communities"

2021-1-DE04-KA153-YOU-000035860

Oranienburg,
Germany
3-11 April 2023



Guide was designed to equip you with practical knowledge, strategies, and tools to effectively empower communities, foster positive change, and enhance professional development. Aligned with the project theme and the sessions you conducted, this guidebook aims to provide valuable insights and actionable steps for creating inclusive educational programs, utilizing digital tools, addressing social promoting financial issues. literacy, peacebuilding, designing effective campaigns, fostering innovation, and improving communication.

Here you can find prepared 2 hours workshops on all the topics that us, youth workers and educators, desire to address and promote. Enjoy!

<u>Contents</u>:

CHAPTER 1: DESIGNING INCLUSIVE EDUCATIONAL PROGRA	MS
 A. Understanding diverse learning needs and styles. B. Adapting teaching methodologies and activities for inclusivity. C. Promoting participatory and student-centered learning approaches. D. Incorporating assessment and feedback mechanisms. 	7 10
CHAPTER 2: HARNESSING DIGITAL TOOLS AND TECHNOLOGIFOR YOUTH WORK	ES
A. Exploring online mentoring and education platforms	16
B. Leveraging social media for community engagement and advocacy	19
C. Ensuring digital safety and privacy measures	22
D. Incorporating gamification and interactive elements	25
CHAPTER 3: SOCIAL WORK AND MIGRATION	
A. Understanding the challenges and opportunities of migration	28
B. Promoting social inclusion and integration of migrants	31
C. Building cultural sensitivity and empathy	34
D. Collaborating with relevant stakeholders and organizations	37
CHAPTER 4: FINANCIAL LITERACY AND INVESTING	
A. Introducing the basics of financial literacy	40
B. Empowering youth with essential financial skills	
C. Providing guidance on budgeting, saving, and responsible spending	
D. Exploring investment options and long-term financial planning	



Contents:

PEACE" LESSON	
A. Understanding the foundations of sustainable peace	52
B. Exploring the role of law and justice in peacebuilding	
C. Facilitating peace education and conflict resolution workshops	58
D. Empowering youth as agents of positive change	51
CHAPTER 6: DESIGNING EFFECTIVE SOCIAL CAMPAIGNS	
A. Developing strategies for raising awareness	54
B. Utilizing storytelling and compelling messaging	57
C. Mobilizing communities for collective action	70
D. Evaluating the impact of social campaigns	13
CHAPTER 7: ENHANCING THE QUALITY OF YOUTH WORK	
THROUGH INNOVATION	
A. Exploring innovative methodologies and approaches	76
B. Incorporating technology for creative youth work practices	79
C. Promoting entrepreneurial skills and mindset	82
D. Creating spaces for experimentation and learning	85
CHAPTER 8: EFFECTIVE COMMUNICATION SKILLS	
A. Developing active listening and empathy	38
	91
B. Enhancing verbal and non-verbal communication skills	_
B. Enhancing verbal and non-verbal communication skills	



CHAPTER 1: DESIGNING INCLUSIVE EDUCATIONAL PROGRAMS

A1. WORKSHOP TITLE: UNDERSTANDING DIVERSE LEARNING NEEDS AND STYLES

Introduction:

In the context of the Erasmus Plus project and the goal of empowering communities, it is crucial for youth professionals and workers to have a deep understanding of diverse learning needs and styles. This knowledge enables educators to create inclusive educational programs that cater to the unique requirements and preferences of learners. In this section of the tutorial, we will explore the concept of diverse learning needs and styles, its significance, and practical strategies to address them effectively.



Workshop Objectives:

- 1. To introduce participants to the concept of diverse learning needs and styles.
- 2. To create awareness about the different ways individuals learn.
- 3. To equip participants with practical strategies to accommodate diverse learning needs.

Agenda:

Introduction (10 minutes)

- Welcome participants and create a warm and inclusive atmosphere.
- Provide a brief overview of the workshop's objectives, explaining the importance of addressing diverse learning needs and styles in educational settings.
- Emphasize how understanding different learning approaches can improve teaching effectiveness and enhance communication.

Icebreaker Activity: Learning Style Preferences (15 minutes)

- Engage participants in a dynamic icebreaker activity to kickstart the workshop.
- Participants will complete a short questionnaire to identify their own learning style preferences (visual, auditory, kinesthetic, read/write).
- Facilitate a brief discussion about the different learning styles and encourage participants to share their own preferences.



Understanding Diverse Learning Needs (20 minutes)

- Present the concept of diverse learning needs, stressing that individuals possess varying strengths, challenges, and preferences when it comes to absorbing and processing information.
- Discuss potential barriers that diverse learners might encounter within conventional educational approaches, highlighting the need for inclusive teaching strategies.

Exploration of Learning Styles (25 minutes)

- Delve into each learning style in detail:
 - Visual learners: Explain their preference for diagrams, charts, and images.
 - Auditory learners: Discuss their affinity for verbal explanations, discussions, and lectures
 - Kinesthetic learners: Describe their preference for hands-on activities and interactive experiences.
 - Read/write learners: Explain their inclination towards written materials and note-taking.
- Provide relatable examples for each learning style to help participants understand how individuals with different styles approach learning.

Break (10 minutes)

Strategies for Accommodating Diverse Learning Needs (25 minutes)

- Introduce a variety of practical strategies that educators and facilitators can adopt to cater to diverse learning needs and styles.
- Illustrate the strategies with real-life scenarios. For instance:
 - For visual learners: Utilizing visual aids, such as infographics or diagrams, to explain concepts.
 - For auditory learners: Incorporating discussions, debates, or audio materials to engage these learners.
 - For kinesthetic learners: Designing interactive activities that involve movement and hands-on experiences.
 - For read/write learners: Providing written summaries, handouts, or encouraging note-taking.

Interactive Group Activity: Learning Stations (20 minutes)

- Set up learning stations representing each learning style.
- Divide participants into small groups and rotate them through the stations.
- Participants will engage in hands-on activities, discussions, visual demonstrations, and brief reading/writing tasks, enabling them to experience different learning methods.

Sharing and Discussion (15 minutes)

- Invite participants to share their observations and insights from the learning stations activity.
- Facilitate a group discussion on the challenges and benefits of incorporating diverse learning strategies in teaching.
- Encourage participants to exchange ideas and experiences, fostering an environment of shared learning.

Tips for Inclusive Teaching and Communication (15 minutes)

- Share practical tips for creating an inclusive learning environment that caters to diverse learning needs and styles.
- Emphasize the significance of being flexible, open to feedback, and responsive to individual preferences.
- Encourage participants to actively communicate with their learners, making them feel valued and understood.

Q&A and Closing (10 minutes)

- Open the floor for participants to ask questions or seek clarification on any aspect of the workshop.
- Summarize the key takeaways from the session, highlighting the importance of accommodating diverse learning styles.
- Express gratitude to the participants for their engagement and willingness to embrace diverse learning needs and styles.

By the end of this workshop, participants will have gained a deeper understanding of the significance of diverse learning needs and styles. They will be equipped with practical strategies to create more inclusive and effective learning environments that cater to the needs of all learners, ultimately enhancing their teaching and communication skills.

B1. WORKSHOP TITLE: ADAPTING TEACHING METHODOLOGIES AND ACTIVITIES FOR INCLUSIVITY

Introduction:

Inclusive teaching practices ensure that all students, regardless of their backgrounds, abilities, or learning styles, have equitable access to educational opportunities. In this section of the tutorial, we will explore the significance of adapting teaching methodologies and activities for inclusivity, and provide practical strategies for implementing inclusive practices in the classroom.



Workshop Objectives:

- 1. To introduce participants to the concept of inclusive teaching methodologies.
- 2. To raise awareness about the importance of creating an inclusive learning environment.
- 3. To equip participants with practical strategies for adapting teaching methods and activities to accommodate diverse learners.


Agenda:

Introduction (10 minutes)

- Welcome participants and set a positive tone for the workshop.
- Briefly explain the workshop's objectives, emphasizing the significance of inclusivity in educational settings.
- Share a relatable anecdote or example that highlights the impact of adapting teaching methodologies for diverse learners.

Understanding Inclusive Teaching (15 minutes)

- Define inclusive teaching and its importance in catering to the diverse needs of students.
- Discuss the benefits of an inclusive learning environment, such as improved engagement, retention, and overall student success.
- Highlight how inclusive teaching extends beyond accommodating physical disabilities to also consider diverse learning styles, cultural backgrounds, and cognitive abilities.



Barriers to Inclusivity (20 minutes)

- Present common barriers to inclusivity, such as biased teaching materials, lack of diverse representation, and rigid teaching methods.
- Discuss how these barriers can hinder students' learning experiences and hinder their academic success.
- Encourage participants to reflect on their own teaching practices and identify potential barriers they may inadvertently create.

Exploring Inclusive Teaching Strategies (25 minutes)

- Introduce a range of inclusive teaching strategies that participants can incorporate into their methodologies:
 - Universal Design for Learning (UDL): Explain the UDL principles and how they can be applied to create flexible and adaptable learning experiences.
 - Differentiated Instruction: Discuss the concept of tailoring teaching methods to accommodate varying learning needs and styles.
 - Culturally Responsive Teaching: Highlight the importance of integrating diverse perspectives and cultural contexts into the curriculum.

Break (10 minutes)

Interactive Group Activity: Case Studies (30 minutes)

- Provide participants with real-world case studies that present scenarios involving diverse learners and potential barriers.
- In small groups, participants will discuss and brainstorm strategies to adapt teaching methodologies to ensure inclusivity.
- Each group will present their findings, fostering collaborative learning and idea sharing.

Adapting Activities for Inclusivity (20 minutes)

- Discuss practical ways to adapt common teaching activities for inclusivity:
 - Group Discussions: Explain how to encourage all students to participate, ensuring everyone's voices are heard.
 - Assignments and Assessments: Offer tips on creating varied assessment options to cater to different learning styles and abilities.
 - Multimedia Integration: Demonstrate how to incorporate diverse multimedia materials to engage a wider range of learners.

Creating Inclusive Learning Materials (15 minutes)

- Address the importance of selecting and designing inclusive learning materials, such as textbooks, readings, and online resources.
- Discuss how to choose materials that represent diverse perspectives and avoid reinforcing stereotypes or biases.

Q&A and Discussion (15 minutes)

- Open the floor for participants to ask questions, share their insights, and seek clarifications.
- Facilitate a group discussion on participants' experiences, challenges, and success stories in adapting teaching methodologies for inclusivity.

Action Plan and Closing (10 minutes)


- Encourage participants to develop a personal action plan outlining how they will integrate inclusive teaching strategies into their classrooms.
- Summarize the key takeaways from the workshop.
- Express gratitude to the participants for their active engagement and commitment to creating inclusive learning environments.

By the end of this workshop, participants will have gained a comprehensive understanding of the significance of inclusive teaching methodologies. They will be equipped with a toolkit of practical strategies and techniques to adapt their teaching methods and activities, fostering a truly inclusive learning environment that caters to the diverse needs and strengths of all learners.

C1. WORKSHOP TITLE: PROMOTING PARTICIPATORY AND STUDENT-CENTERED LEARNING APPROACHES.

Introduction:

In the context of the Erasmus Plus project and the goal of empowering communities, promoting participatory and student-centered learning approaches is crucial. These approaches shift the focus from a teacher-centered model to one that actively engages students in the learning process. By involving students as active participants in their education, we can foster critical thinking, collaboration, and empowerment. In this section of the Guidebook, we will delve into the significance of promoting participatory and student-centered learning approaches and provide practical strategies for their implementation.



Workshop Objectives:

- 1. To introduce participants to the concept of participatory and student-centered learning.
- 2. To emphasize the benefits of student-centered approaches in fostering engagement and active learning.
- 3. To equip participants with practical strategies to implement participatory and student-centered methods in their teaching.

Agenda:

Introduction (10 minutes)

- Welcome participants and create a positive and interactive atmosphere.
- Briefly introduce the workshop's objectives, focusing on the significance of student-centered learning in today's educational landscape.
- Share a compelling statistic or anecdote that highlights the impact of student-centered approaches on learning outcomes.

Understanding Student-Centered Learning (15 minutes)

- Define student-centered learning and its core principles, emphasizing the shift from traditional teacher-led instruction to learner-focused engagement.
- Discuss the benefits of student-centered approaches, including increased motivation, deeper understanding, and improved critical thinking skills.



Exploring Participatory Learning (20 minutes)

- Introduce the concept of participatory learning, which emphasizes active involvement and collaboration among learners.
- Discuss how participatory learning empowers students to take ownership of their education, fostering a sense of responsibility and autonomy.

Benefits and Challenges (20 minutes)

- Present the benefits and challenges associated with student-centered and participatory learning approaches.
- Share success stories or case studies that demonstrate the positive impact of these methods on student engagement and achievement.

Strategies for Implementing Student-Centered Learning (25 minutes)

- Introduce a range of practical strategies to implement student-centered learning in the classroom:
 - Flipped Classroom: Explain how flipping the traditional classroom model can enhance in-class engagement and discussion.
 - Group Work and Collaborative Learning: Discuss the benefits of collaborative activities and how they encourage active participation.
 - Problem-Based Learning: Present the concept of using real-world problems to guide student learning and stimulate critical thinking.

Break (10 minutes)

Interactive Group Activity: Designing a Student-Centered Lesson (30 minutes)

- Divide participants into small groups.
- Provide each group with a topic and ask them to design a student-centered lesson plan using the strategies discussed.
- Groups will present their lesson plans to the larger group, fostering knowledge sharing and creativity.

Adapting Assessment Methods (15 minutes)

- Discuss the importance of aligning assessment methods with student-centered learning approaches.
- Present alternative assessment methods, such as project-based assessments, peer evaluations, and self-assessments.

Creating an Inclusive Learning Environment (15 minutes)

- Address the importance of creating an inclusive environment where all students feel valued and heard.
- Discuss strategies to ensure that student-centered approaches cater to diverse learning styles, abilities, and cultural backgrounds.

Q&A and Discussion (15 minutes)

- Open the floor for participants to ask questions, share their experiences, and seek clarification.
- Facilitate a group discussion on the potential challenges participants may face wher implementing student-centered methods and ways to overcome them.

Action Plan and Closing (10 minutes)

- Encourage participants to develop an action plan outlining how they will integrate student-centered and participatory learning in their teaching.
- Summarize the key takeaways from the workshop.
- Express appreciation to the participants for their engagement and commitment to enhancing their teaching practices.

By the end of this workshop, participants will have gained a comprehensive understanding of student-centered and participatory learning approaches. They will be equipped with practical strategies and techniques to foster engagement, active participation, and deeper understanding among their students, ultimately enhancing their teaching effectiveness and contributing to more meaningful learning experiences.

D1. WORKSHOP TITLE: INCORPORATING ASSESSMENT AND FEEDBACK MECHANISMS

Introduction:

In the context of the Erasmus Plus project and the goal of empowering communities, promoting participatory and student-centered learning approaches is crucial. These approaches shift the focus from a teacher-centered model to one that actively engages students in the learning process. By involving students as active participants in their education, we can foster critical thinking, collaboration, and empowerment. In this section of the Guidebook, we will delve into the significance of promoting participatory and student-centered learning approaches and provide practical strategies for their implementation.



Workshop Objectives:

- 1.To introduce participants to effective assessment and feedback methods in educational settings.
- 2. To emphasize the importance of regular and constructive feedback for student growth.
- 3. To equip participants with practical strategies for incorporating diverse assessment techniques and providing meaningful feedback.

Agenda:

Introduction (10 minutes)

- Welcome participants and establish a collaborative atmosphere.
- Briefly introduce the workshop's objectives, focusing on the role of assessment and feedback in enhancing learning outcomes.
- Share a relevant statistic or anecdote that highlights the impact of constructive feedback on student performance.

Understanding Assessment and Feedback (15 minutes)

- Define assessment and feedback, clarifying their roles in the learning process.
- Discuss how well-designed assessment and feedback mechanisms support student engagement, motivation, and continuous improvement.



Exploring Assessment Methods (20 minutes)

- Present a range of assessment methods that can be used to evaluate student progress:
 - Formative assessment: Explain how ongoing, low-stakes assessments provide insights into student understanding and guide instructional decisions.
 - Summative assessment: Discuss the role of comprehensive evaluations at the end of a learning period.
 - Authentic assessment: Introduce methods that mirror real-world situations, such as projects, presentations, and simulations.

Benefits of Constructive Feedback (15 minutes)

- Discuss the significance of providing constructive and timely feedback to students.
- Highlight how effective feedback enhances student self-awareness, self-regulation, and self-improvement.

Strategies for Providing Meaningful Feedback (25 minutes)

- Introduce practical strategies for delivering constructive feedback:
 - Specificity: Discuss the importance of detailed and specific feedback.
 - Timeliness: Highlight the value of providing feedback in a timely manner.
 - Focus on Improvement: Emphasize the role of feedback in guiding students towards growth and enhancement.

Break (10 minutes)

Interactive Group Activity: Peer Feedback Practice (30 minutes)

- Divide participants into pairs or small groups.
- Provide sample assignments or scenarios for participants to review and provide feedback on.
- Encourage participants to apply the strategies discussed and offer constructive feedback to their peers.

Feedback for Learning Enhancement (20 minutes)

- Discuss how feedback should be focused on promoting learning rather than just assigning grades.
- Explain the concept of feedforward, where feedback guides students on how to improve future work.

Utilizing Technology for Feedback (15 minutes)

- Introduce digital tools and platforms that facilitate efficient feedback delivery.
- Discuss the benefits and considerations of using technology to streamline assessment and feedback processes.

Q&A and Discussion (15 minutes)

- Open the floor for participants to ask questions, share their experiences, and seek advice.
- Facilitate a discussion on challenges participants may face when implementing effective feedback mechanisms.

Action Plan and Closing (10 minutes)

- Encourage participants to develop an action plan for integrating diverse assessment methods and meaningful feedback into their teaching practices.
- Summarize the key takeaways from the workshop.
- Express gratitude to the participants for their engagement and commitment to enhancing their assessment and feedback strategies.

By the end of this workshop, participants will have gained a thorough understanding of effective assessment and feedback mechanisms. They will be equipped with practical strategies and techniques to design diverse assessment methods and provide meaningful feedback that enhances student learning, growth, and overall educational experience.

CHAPTER 2: HARNESSING DIGITAL TOOLS AND TECHNOLOGIES FOR YOUTH WORK

A2. EXPLORING ONLINE MENTORING AND EDUCATION PLATFORMS

Introduction:

In the ever-evolving landscape of education, online mentoring and education platforms have emerged as valuable tools for facilitating learning and mentoring relationships. It is essential to be familiar with these platforms and their potential to enhance educational experiences. In this section of the Guidebook, we will explore the significance of online mentoring and education platforms and provide guidance on how to effectively navigate and utilize them.



Workshop Objectives:

- 1. To introduce participants to the benefits and opportunities of online mentoring and education platforms.
- 2. To familiarize participants with various online tools and platforms for mentoring and education.
- 3. To equip participants with practical skills to effectively navigate and utilize online platforms for educational purposes.

Agenda:

Introduction (10 minutes)

- Welcome participants and set a positive and engaging tone for the workshop.
- Briefly introduce the workshop's objectives, emphasizing the increasing importance of online platforms in education and mentoring.
- Share a relevant example or statistic showcasing the impact of online platforms on learning outcomes, such as the rise of online courses during the recent shift to remote learning.

Understanding Online Mentoring and Education (15 minutes)

- Define online mentoring and education platforms, highlighting their benefits such as flexibility, accessibility, and scalability.
- Discuss how online platforms can facilitate personalized learning experiences and reach a wider audience, allowing for tailored content delivery and interaction.



Exploring Different Online Platforms (20 minutes)

- Present a variety of online platforms commonly used for mentoring and education:
 - Learning Management Systems (LMS): Explain how LMSs provide a comprehensive framework for course delivery, interaction, and assessment. Highlight popular LMSs like Moodle, Canvas, or Blackboard.
 - Virtual Classrooms: Discuss the features of virtual classrooms, including realtime interaction, screen sharing, and collaborative tools. Mention platforms like Zoom, Microsoft Teams, or Google Meet.
 - Webinars and Video Conferencing: Highlight the benefits of using webinars for presentations, discussions, and guest lectures. Discuss platforms such as Webex or GoToWebinar.

Benefits and Considerations (15 minutes)

- Discuss the advantages and potential challenges of online mentoring and education platforms.
- Address considerations such as internet connectivity, accessibility, and the need for digital literacy. Also, talk about how online platforms can break down geographical barriers and enable continuous learning.

Navigating Online Platforms (25 minutes)

- Provide a hands-on demonstration of how to navigate and use a selected online platform (LMS, virtual classroom, or webinar tool).
- Cover essential features such as creating and managing content, facilitating discussions, and conducting assessments.
- Share tips for effectively organizing course materials and creating engaging learning paths.

Break (10 minutes)

Interactive Group Activity: Virtual Discussion and Collaboration (30 minutes)

- Divide participants into virtual breakout rooms.
- Assign a discussion topic related to online education or mentoring.
- Participants will engage in a virtual discussion using the selected online platform, experiencing its interactive features firsthand.
- Afterward, reconvene and allow groups to share their experiences and insights.

Promoting Engagement in Online Learning (20 minutes)

- Discuss strategies to enhance student engagement in online learning:
 - Interactive Quizzes and Polls: Explain how quizzes and polls can foster active participation and assess understanding. Emphasize the importance of immediate feedback.
 - Discussion Forums: Highlight the role of online discussions in encouraging peer interaction and critical thinking. Share techniques for effective moderation.

Ensuring Privacy and Security (15 minutes)

- Address concerns related to privacy and data security when using online platforms.
- Provide tips for creating secure passwords, managing access rights, and protecting sensitive information.
- Highlight the importance of complying with data protection regulations and ensuring the safety of both mentors/educators and learners.

Q&A and Discussion (15 minutes)

- Open the floor for participants to ask questions, share their experiences, and seek guidance on specific online platforms.
- Encourage participants to share any best practices they have developed for ensuring effective engagement and interaction in online platforms.

Action Plan and Closing (10 minutes)

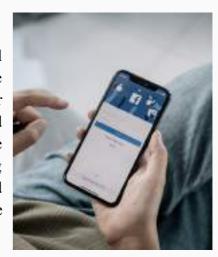
- Encourage participants to develop an action plan for integrating online mentoring and education platforms into their teaching or mentoring practices.
- Summarize the key takeaways from the workshop, emphasizing the potential of online platforms to revolutionize the learning experience.
- Express gratitude to the participants for their active engagement and commitment to leveraging online platforms for educational purposes.

By the end of this workshop, participants will have gained a solid understanding of the benefits and practicalities of online mentoring and education platforms. They will be equipped with the skills and knowledge needed to effectively navigate, utilize, and engage with various online tools, enriching their teaching and mentoring practices in the digital age.

B1. WORKSHOP TITLE: LEVERAGING SOCIAL MEDIA FOR COMMUNITY ENGAGEMENT AND ADVOCACY

Introduction:

In today's digital era, social media has become a powerful tool for community engagement and advocacy. Harnessing the potential of social media platforms can greatly enhance your ability to connect with communities, raise awareness, and advocate for positive change. In this section of the Guidebook, we will explore the significance of leveraging social media for community engagement and advocacy and provide practical strategies for effectively utilizing these platforms.



Workshop Objectives:

- 1. To introduce participants to the power of social media in community engagement and advocacy.
- 2. To provide practical insights into effective social media strategies for promoting causes and driving social change.
- 3. To equip participants with the skills to create impactful social media campaigns.

Agenda:

Introduction (10 minutes)

- Welcome participants and set a collaborative and interactive tone for the workshop.
- Briefly introduce the workshop's objectives, highlighting the role of social media in modern community engagement and advocacy efforts.
- Share a compelling example of a successful social media campaign that drove positive change.

Understanding the Role of Social Media (15 minutes)

- Discuss the significance of social media platforms as powerful tools for raising awareness, mobilizing communities, and amplifying voices.
- Highlight how social media can bridge geographical distances, reaching a global audience and facilitating rapid information dissemination.



Exploring Different Social Media Platforms (20 minutes)

- Present an overview of popular social media platforms and their unique features:
 - Facebook: Discuss its wide reach and community-building potential.
 - Twitter: Explain how it's effective for real-time updates and concise messaging.
 - Instagram: Highlight visual storytelling and engagement through images and short videos.
 - LinkedIn: Address its professional networking and advocacy opportunities.
 - TikTok: Discuss its appeal to younger audiences and creative content possibilities.

Crafting an Impactful Social Media Strategy (20 minutes)

- Introduce the essential elements of a successful social media strategy:
 - Define Clear Objectives: Discuss how to set measurable goals for the campaign.
 - Know Your Audience: Emphasize the importance of understanding the target demographic and tailoring content to their interests.
 - Content Planning: Explain the value of diverse content formats (videos, images, articles) and the use of storytelling techniques.
 - Consistency and Timing: Discuss the significance of regular posting and scheduling to maintain engagement.

Break (10 minutes)

Interactive Group Activity: Designing a Social Media Campaign (30 minutes)

- Divide participants into small groups.
- Assign each group a fictional cause or advocacy topic.
- In their groups, participants will brainstorm and outline a social media campaign strategy, including content ideas and engagement tactics.
- Groups will present their strategies, encouraging knowledge exchange and creativity.

Engagement Techniques and Interactivity (20 minutes)

- Discuss techniques to foster engagement and interaction with followers:
 - Hashtags: Explain their role in increasing visibility and connecting with relevant discussions.

- Polls and Surveys: Highlight their effectiveness in involving the audience and gathering insights.
- Live Streams and Q&A Sessions: Discuss their potential for real-time interaction and building trust.

Measuring Impact and Analytics (15 minutes)

- Introduce the importance of tracking metrics to assess the success of a social media campaign.
- Discuss key performance indicators (KPIs) such as engagement rate, reach, clicks, and conversions.
- Share tools and platforms that provide analytics for monitoring campaign progress.

Ethical Considerations and Digital Citizenship (15 minutes)

- Address ethical considerations when using social media for advocacy, such as accuracy, respect for diverse viewpoints, and avoiding misinformation.
- Discuss the concept of digital citizenship and responsible online behavior.

Q&A and Discussion (15 minutes)

• Open the floor for participants to ask questions, share their experiences, and seek guidance on specific social media strategies.

Action Plan and Closing (10 minutes)

- Encourage participants to create an action plan outlining how they will apply social media strategies to their community engagement or advocacy efforts.
- Summarize the key takeaways from the workshop, emphasizing the potential of social media as a tool for positive change.
- Express gratitude to the participants for their active engagement and commitment to leveraging social media for community impact.

By the end of this workshop, participants will have gained a comprehensive understanding of how to effectively leverage social media for community engagement and advocacy. They will be equipped with practical skills and knowledge to create and execute impactful social media campaigns that drive positive change and amplify important causes.

C2. ENSURING DIGITAL SAFETY AND PRIVACY MEASURES

Introduction:

IIn an increasingly digital world, ensuring digital safety and privacy is of paramount importance. It is crucial to prioritize the protection of students' personal information and create a secure online learning environment. In this section of the Guidebook, we will explore the significance of ensuring digital safety and privacy measures and provide practical strategies to safeguard sensitive data and promote responsible online behavior.



Workshop Objectives:

- 1.To raise awareness about digital safety and privacy concerns in today's interconnected world.
- 2. To provide practical guidance on safeguarding personal and sensitive information online.
- 3. To equip participants with strategies to educate others about digital safety and privacy.

Agenda:

Introduction (10 minutes)

- Welcome participants and set a respectful and secure environment for the workshop.
- Briefly introduce the workshop's objectives, underlining the importance of digital safety and privacy in the digital age.
- Share a relevant case or statistic highlighting the prevalence of cyber threats and the need for digital awareness.

Understanding Digital Safety and Privacy (15 minutes)

- Define digital safety and privacy, explaining their significance in the context of personal, professional, and educational settings.
- Discuss common risks such as identity theft, cyberbullying, phishing, and data breaches.



Recognizing Digital Threats (20 minutes)

- Present different types of digital threats and cyberattacks:
 - Phishing: Explain how cybercriminals attempt to deceive individuals into revealing sensitive information.
 - Malware: Discuss the dangers of malicious software and its potential consequences.
 - Social Engineering: Address manipulative tactics used to exploit human psychology for unauthorized access.

Safeguarding Personal Information (20 minutes)

- Provide practical strategies for protecting personal information online:
 - Strong Passwords: Explain the importance of using unique and complex passwords.
 - Two-Factor Authentication: Discuss how an extra layer of security can prevent unauthorized access.
 - Privacy Settings: Highlight the significance of adjusting privacy settings on social media and other platforms.

Break (10 minutes)

Interactive Group Activity: Digital Safety Scenario Analysis (30 minutes)

- Divide participants into groups.
- Assign each group a digital safety scenario (e.g., phishing email, online shopping security).
- Groups will analyze their scenario and present steps to mitigate risks and ensure safety.
- Encourage groups to share real-life experiences related to the scenarios.

Educating Others about Digital Safety (20 minutes)

- Discuss the importance of spreading digital safety awareness within communities.
- Share strategies for effectively educating children, seniors, colleagues, and friends about digital safety.
- Address the role of workshops, presentations, and awareness campaigns in creating a safer digital environment.

Safe Online Practices for Organizations (15 minutes)

- Address digital safety concerns within organizational settings:
 - Remote Work: Discuss security measures for remote work environments.
 - Data Protection: Explain the significance of safeguarding sensitive organizational data.
 - Employee Training: Highlight the importance of ongoing training for employees to ensure best practices.

Ethical Considerations and Responsible Behavior (15 minutes)

- Discuss the ethical responsibilities related to digital safety:
 - Respect for Others' Privacy: Emphasize the importance of obtaining consent before sharing others' information.
 - Reporting Online Abuse: Explain how to report cyberbullying and other malicious activities.

Q&A and Discussion (15 minutes)

• Open the floor for participants to ask questions, share their experiences, and seek advice on specific digital safety concerns.

Action Plan and Closing (10 minutes)

- Encourage participants to develop an action plan for implementing digital safety measures in their personal and professional lives.
- Summarize the key takeaways from the workshop, emphasizing the role of individual awareness in creating a safer digital world.
- Express gratitude to the participants for their active engagement and commitment to promoting digital safety.

By the end of this workshop, participants will have gained a comprehensive understanding of digital safety and privacy concerns. They will be equipped with practical skills to protect their personal information online and to educate others about digital safety, fostering a safer digital environment for themselves and their communities.

D2. WORKSHOP TITLE: INCORPORATING GAMIFICATION AND INTERACTIVE ELEMENTS

Introduction:

IIncorporating gamification and interactive elements in education has revolutionized the learning experience, making it more engaging, immersive, and enjoyable. Integrating these strategies into your teaching methods can enhance student motivation, participation, and knowledge retention. In this section of the Guidebook, we will explore the significance of incorporating gamification and interactive elements and provide practical guidance on how to effectively utilize these techniques to create an interactive and enriching learning environment.



Workshop Objectives:

- 1. To introduce participants to the concept of gamification and its applications in various settings.
- 2. To provide practical insights into incorporating gamified elements to enhance engagement and learning outcomes.
- 3. To equip participants with the skills to design interactive activities that promote active participation.

Agenda:

Introduction (10 minutes)

- Welcome participants and create an energetic and participatory atmosphere.
- Briefly introduce the workshop's objectives, emphasizing the value of gamification in enhancing engagement.
- Share a relatable example that highlights the effectiveness of gamification in a learning or engagement context.

Understanding Gamification (15 minutes)

- Define gamification, explaining its principles and how it can be applied beyond gaming.
- Discuss the psychological aspects that make gamification effective, such as intrinsic motivation and rewards.



Exploring Gamification Elements (20 minutes)

- Present key elements of gamification that can be incorporated into various activities:
 - Points, Badges, and Rewards: Explain how these elements tap into individuals' desire for recognition and accomplishment.
 - Progression and Levels: Discuss how the sense of progression can keep participants engaged over time.
 - Challenges and Competition: Highlight the role of friendly competition in driving engagement.

Benefits of Gamification (15 minutes)

- Discuss the advantages of incorporating gamified elements:
 - Enhanced Engagement: Explain how gamification increases participants' willingness to engage and complete tasks.
 - Improved Learning: Address how gamified activities can foster deeper understanding and knowledge retention.
 - Positive Experience: Highlight the enjoyment participants derive from interactive and rewarding experiences.

Break (10 minutes)

Interactive Group Activity: Designing a Gamified Activity (30 minutes)

- Divide participants into small groups.
- Assign each group a learning topic or scenario.
- In their groups, participants will brainstorm and outline a gamified activity that promotes engagement and learning related to the assigned topic.
- Groups will present their activity concepts, encouraging creativity and knowledge sharing.

Creating Interactive Elements (20 minutes)

- Discuss strategies for incorporating interactive elements into non-gamified activities:
 - Polls and Quizzes: Explain how interactive questions can keep participants engaged and assess understanding.
 - Discussions and Debates: Discuss techniques to foster interactive dialogue and critical thinking.
 - Role-Playing and Simulations: Address the use of scenarios to immerse participants in real-world situations.

Technology and Tools for Gamification (15 minutes)

- Introduce digital tools that can facilitate gamification, such as online quiz platforms, gamified learning management systems, and interactive presentation software.
- Highlight how these tools can streamline the incorporation of gamified elements.

Q&A and Discussion (15 minutes)

• Open the floor for participants to ask questions, share their experiences, and seek advice on gamification strategies.

Action Plan and Closing (10 minutes)

- Encourage participants to develop an action plan for incorporating gamified and interactive elements into their teaching or engagement activities.
- Summarize the key takeaways from the workshop, emphasizing the potential of gamification to transform learning and engagement experiences.
- Express gratitude to the participants for their active engagement and commitment to enhancing their approaches.

By the end of this workshop, participants will have gained a solid understanding of gamification principles and how to incorporate gamified and interactive elements into various activities. They will be equipped with practical skills to design engaging and enjoyable learning experiences that promote active participation and improved learning outcomes.

CHAPTER 3: SOCIAL WORK AND MIGRATION

A3. WORKSHOP TITLE: UNDERSTANDING THE CHALLENGES AND OPPORTUNITIES OF MIGRATION

Introduction:

Migration is a global phenomenon that presents both challenges and opportunities for individuals, communities, and societies. Understanding the complexities of migration is crucial for promoting inclusivity, empathy, and informed dialogue. In this section of the Guidebook, we will explore the significance of comprehending the challenges and opportunities of migration and provide insights and resources to facilitate a deeper understanding of this multifaceted topic.



Workshop Objectives:

- 1.1.To raise awareness about the complex challenges faced by migrants in their journey.
- 2.2.To provide insights into the potential opportunities and contributions migrants bring to host communities.
- 3.3.To foster empathy and understanding among participants towards migrants' experiences.

Agenda:

Introduction (10 minutes)

- Welcome participants and establish a respectful and open environment.
- Briefly introduce the workshop's objectives, emphasizing the importance of understanding migration from different perspectives.
- Share a thought-provoking quote or personal story that highlights the significance of the topic.

Defining Migration and Its Types (15 minutes)

- Define migration and discuss its various types, such as economic migration, forced migration, and environmental migration.
- Highlight the factors that push people to migrate, including conflict, economic hardship, and climate change.



Challenges Faced by Migrants (20 minutes)

- Present a comprehensive overview of the challenges migrants face:
 - Legal and Documentation Issues: Discuss how lack of proper documentation affects access to services and legal protection.
 - Cultural and Language Barriers: Address challenges related to integration and communication.
 - Discrimination and Xenophobia: Highlight the importance of combating stereotypes and promoting inclusion.

Opportunities and Contributions of Migrants (15 minutes)

- Discuss the positive impacts migrants can have on host communities:
 - Cultural Enrichment: Highlight how diversity can lead to cultural exchange and understanding.
 - Economic Contributions: Address how migrants often contribute to the host country's economy through labor and entrepreneurship.
 - Innovation and Skill Transfer: Explain how migrants can bring new skills and knowledge to host communities.

Break (10 minutes)

Interactive Group Activity: Empathy Through Personal Stories (30 minutes)

- Divide participants into small groups.
- Assign each group a personal story or scenario of a migrant's journey.
- In their groups, participants will read the story and discuss their reactions and feelings.
- Groups will then share their insights with the larger group, fostering empathy and understanding.

Supporting Migrants and Promoting Integration (20 minutes)

- Discuss strategies for individuals and communities to support migrants' integration:
 - Language and Skills Training: Address the importance of language acquisition and skill development for successful integration.
 - Cultural Exchange: Explain how hosting cultural events and activities can promote integration.
 - Advocacy and Awareness: Highlight the role of advocacy in shaping policies that promote migrant rights.

Real-Life Testimonies (15 minutes)

- Share real-life stories or testimonies from migrants, giving participants a firsthand perspective of their challenges and triumphs.
- Highlight the resilience and strength demonstrated by migrants in the face of adversity.

Q&A and Discussion (15 minutes)

• Open the floor for participants to ask questions, share their experiences, and seek advice on promoting understanding and empathy towards migrants.

Action Plan and Closing (10 minutes)

- Encourage participants to develop an action plan for promoting awareness and empathy towards migrants in their communities.
- Summarize the key takeaways from the workshop, emphasizing the importance of understanding both challenges and opportunities associated with migration.
- Express gratitude to the participants for their active engagement and commitment to fostering a more inclusive society.

By the end of this workshop, participants will have gained a deeper understanding of the challenges faced by migrants and the opportunities they bring to host communities. They will be equipped with knowledge and insights to engage in conversations, advocacy, and actions that promote empathy, inclusion, and understanding towards migrants' experiences.

B3. WORKSHOP TITLE: PROMOTING SOCIAL INCLUSION AND INTEGRATION OF MIGRANTS

Introduction:

Promoting social inclusion and integration of migrants is crucial for building cohesive and diverse societies. You play a vital role in fostering an inclusive learning environment that values the experiences and contributions of migrants. In this section of the Guidebook, we will explore the significance of promoting social inclusion and integration of migrants and provide practical strategies to facilitate their meaningful participation and integration.



Workshop Objectives:

- 1.1.To raise awareness about the importance of social inclusion and integration for migrants.
- 2.2.To provide practical strategies for creating inclusive environments and promoting mutual understanding.
- 3.3.To equip participants with tools to actively contribute to the social integration of migrants.

Agenda:

Introduction (10 minutes)

- Welcome participants and set a welcoming and inclusive tone.
- Briefly introduce the workshop's objectives, underlining the significance of social inclusion for both migrants and host communities.
- Share a relevant quote or story that emphasizes the transformative power of social inclusion.

Understanding Social Inclusion and Integration (15 minutes)

- Define social inclusion and integration, explaining their roles in building cohesive and harmonious societies.
- Discuss the benefits of social inclusion for migrants, such as improved mental well-being, economic empowerment, and community contribution.



Barriers to Social Inclusion (20 minutes)

- Present common barriers that hinder social inclusion of migrants:
 - Language and Communication: Discuss the challenges of language barriers and its impact on integration.
 - Discrimination and Stereotypes: Address how negative perceptions can hinder social interaction and acceptance.
 - Cultural Differences: Explain how misunderstandings and cultural clashes can create barriers.

Promoting Inclusive Environments (20 minutes)

- Discuss strategies for creating inclusive spaces and environments:
 - Language and Cultural Exchange Programs: Explain how these programs can foster understanding and bridge gaps.
 - Community Events: Highlight the role of community events in bringing people together and celebrating diversity.
 - Sensitivity Training: Address the importance of training to increase cultural awareness and empathy.

Break (10 minutes)

Interactive Group Activity: Role-Playing Integration Scenarios (30 minutes)

- Divide participants into groups.
- Assign each group a scenario related to social integration challenges (e.g., workplace integration, neighborhood interactions).
- Groups will role-play the scenarios, focusing on effective strategies for fostering integration and addressing challenges.
- Each group will share their role-play and insights with the larger group.

Cross-Cultural Communication (20 minutes)

- Discuss effective communication strategies for bridging cultural gaps:
 - Active Listening: Explain the importance of truly understanding the other person's perspective.
 - Empathy and Respect: Address the significance of putting oneself in the other person's shoes and showing respect for cultural differences.

Empowerment and Participation (15 minutes)

- Explain the importance of empowering migrants to actively participate in community life:
 - Volunteering Opportunities: Discuss how volunteering can foster a sense of belonging and contribute to the community.
 - Skill Utilization: Highlight how migrants' skills can be utilized for community improvement projects.

Q&A and Discussion (15 minutes)

• Open the floor for participants to ask questions, share their experiences, and seek advice on promoting social inclusion and integration.

Action Plan and Closing (10 minutes)

- Encourage participants to develop an action plan for promoting social inclusion and integration in their communities.
- Summarize the key takeaways from the workshop, emphasizing the importance of proactive efforts for building inclusive societies.
- Express gratitude to the participants for their active engagement and commitment to fostering social inclusion.

By the end of this workshop, participants will have gained a comprehensive understanding of the challenges migrants face in terms of social inclusion and integration. They will be equipped with practical strategies and tools to actively contribute to creating inclusive environments and promoting mutual understanding in their communities.

C3. WORKSHOP TITLE: BUILDING CULTURAL SENSITIVITY AND EMPATHY

Introduction:

Cultural sensitivity and empathy are essential qualities for fostering inclusive and respectful learning environments. You have the opportunity to guide students in developing these crucial skills, enabling them to navigate diverse cultural landscapes with empathy and understanding. In this section of the Guidebook, we will explore the significance of building cultural sensitivity and empathy and provide practical strategies to cultivate these attributes among students.



Workshop Objectives:

- 1.To raise awareness about the importance of cultural sensitivity and empathy in a diverse world.
- 2.To provide practical strategies for enhancing cultural awareness and fostering empathy.
- 3.To equip participants with tools to navigate cross-cultural interactions with respect and understanding.

Agenda:

Introduction (10 minutes)

- Welcome participants and create an open and respectful atmosphere.
- Briefly introduce the workshop's objectives, emphasizing the significance of cultural sensitivity and empathy in today's interconnected world.
- Share a meaningful quote or personal story that highlights the transformative power of cultural understanding.

Understanding Cultural Sensitivity and Empathy (15 minutes)

- Define cultural sensitivity and empathy, explaining their roles in fostering respectful and meaningful connections.
- Discuss how cultural sensitivity goes beyond mere tolerance, encouraging deeper understanding and appreciation.



Exploring Cultural Diversity (20 minutes)

- Present the concept of cultural diversity and its manifestations:
 - Customs and Traditions: Highlight the diversity of cultural practices and their importance.
 - Communication Styles: Discuss how different cultures approach communication and expression.
 - Beliefs and Values: Address the role of beliefs in shaping behaviors and perspectives.

Challenges in Cross-Cultural Interactions (20 minutes)

- Discuss common challenges in cross-cultural interactions:
 - Stereotyping and Prejudices: Address the dangers of making assumptions based on stereotypes.
 - Miscommunication: Explain how misinterpretations can arise due to differences in language and non-verbal cues.
 - Ethnocentrism: Highlight the tendency to view one's own culture as superior and its impact on interactions.

Break (10 minutes)

Interactive Group Activity: Cultural Exchange and Role-Playing (30 minutes)

- Divide participants into pairs or small groups.
- Assign each pair/group a different cultural scenario (e.g., a cultural celebration, a business meeting).
- Participants will role-play the scenarios, focusing on demonstrating cultural sensitivity and empathy.
- After the role-plays, groups will share their experiences and insights with the larger group.

Developing Cultural Empathy (20 minutes)

- Discuss strategies for enhancing cultural empathy:
 - Active Listening: Explain how truly listening to others' experiences fosters understanding.
 - Perspective-Taking: Address the value of putting oneself in others' shoes to gain new insights.
 - Asking Questions: Highlight the importance of asking respectful questions to learn more about others' perspectives.

Promoting Inclusivity (15 minutes)

- Discuss the role of inclusivity in building cultural sensitivity:
 - Inclusive Language: Highlight the significance of using inclusive language that respects diverse identities.
 - Celebrating Diversity: Address the importance of celebrating cultural events and practices.

Q&A and Discussion (15 minutes)

• Open the floor for participants to ask questions, share their experiences, and seek advice on building cultural sensitivity and empathy.

Action Plan and Closing (10 minutes)

- Encourage participants to develop an action plan for promoting cultural sensitivity and empathy in their personal and professional lives.
- Summarize the key takeaways from the workshop, emphasizing the power of empathy in bridging cultural divides.
- Express gratitude to the participants for their active engagement and commitment to fostering understanding.

By the end of this workshop, participants will have gained a deep understanding of the importance of cultural sensitivity and empathy in building respectful and inclusive relationships. They will be equipped with practical strategies to navigate cross-cultural interactions with empathy, fostering connections that celebrate and honor diverse perspectives.

D3. WORKSHOP TITLE: COLLABORATING WITH RELEVANT STAKEHOLDERS AND ORGANIZATIONS

Introduction:

Collaboration with relevant stakeholders and organizations is instrumental in creating impactful educational experiences and promoting social change. You have the opportunity to build meaningful partnerships that enhance the learning environment and connect students with real-world opportunities. In this section of the Guidebook, we will explore the significance of collaborating with relevant stakeholders and organizations and provide practical strategies for effective collaboration.



Workshop Objectives:

- 1. To explore the benefits and principles of effective collaboration with stakeholders and organizations.
- 2. To provide practical tools and strategies for establishing and nurturing collaborations.
- 3. To equip participants with skills to initiate and maintain successful partnerships for positive outcomes.

Agenda:

Introduction (10 minutes)

- Welcome participants and set a collaborative and engaging tone.
- Briefly introduce the workshop's objectives, highlighting the importance of collaboration for achieving common goals.
- Share a relevant case study or example that illustrates the impact of successful collaborations.

Understanding Collaboration (15 minutes)

- Define collaboration and its significance in various contexts, from community projects to professional endeavors.
- Discuss the differences between collaboration, cooperation, and coordination.



Identifying Relevant Stakeholders (20 minutes)

- Discuss the importance of identifying key stakeholders and organizations for effective collaboration:
 - Internal and External Stakeholders: Explain the difference between stakeholders within your organization and those external to it.
 - Mapping Stakeholders: Highlight methods for mapping stakeholders and assessing their interests and influence.

Principles of Successful Collaboration (20 minutes)

- Present key principles for fostering successful collaborations:
 - Clear Objectives: Emphasize the importance of having a shared vision and clear objectives.
 - Open Communication: Discuss the role of transparent and continuous communication in maintaining collaboration.
 - Mutual Benefit: Address how collaborations should be mutually beneficial for all parties involved.

Break (10 minutes)

Interactive Group Activity: Case Study Analysis (30 minutes)

- Divide participants into groups.
- Provide each group with a case study of a successful or challenging collaboration.
- Groups will analyze the case study, identify the factors that contributed to its success or challenges, and present their findings.

Effective Communication in Collaboration (20 minutes)

- Discuss strategies for maintaining open and effective communication:
 - Regular Updates: Highlight the importance of regular progress updates to keep all parties informed.
 - Clear Roles and Responsibilities: Explain how clarifying roles avoids misunderstandings and conflicts.
 - Active Listening: Address the significance of truly understanding the perspectives of other collaborators.

Building and Nurturing Relationships (15 minutes)

- Discuss strategies for building and maintaining positive relationships with stakeholders:
 - Networking: Highlight the role of networking events and platforms for identifying potential collaborators.
 - Building Trust: Address the importance of building trust over time through consistent actions and reliability.

Q&A and Discussion (15 minutes)

• Open the floor for participants to ask questions, share their experiences, and seek advice on effective collaboration.

Action Plan and Closing (10 minutes)

- Encourage participants to develop an action plan for initiating and nurturing collaborations.
- Summarize the key takeaways from the workshop, emphasizing the potential of collaboration for achieving greater impact.
- Express gratitude to the participants for their active engagement and commitment to fostering successful collaborations.

By the end of this workshop, participants will have gained a comprehensive understanding of the principles and strategies for effective collaboration with stakeholders and organizations. They will be equipped with practical skills to initiate, nurture, and sustain collaborations that lead to positive outcomes and mutual growth.

CHAPTER 4: FINANCIAL LITERACY AND INVESTING

A4. WORKSHOP TITLE: INTRODUCING THE BASICS OF FINANCIAL LITERACY

Introduction:

Financial literacy is a vital skill for young professionals, empowering them to make informed decisions about money, budgeting, and financial planning. You have the opportunity to equip students with the foundational knowledge necessary for financial success. In this section of the tutorial, we will explore the importance of financial literacy and provide practical guidance on introducing the basics of financial literacy to young professionals.



Workshop Objectives:

- 1. To introduce participants to fundamental concepts of financial literacy.
- 2. To provide practical knowledge and tools for making informed financial decisions.
- 3. To equip participants with basic skills to manage personal finances effectively.

Agenda:

Introduction (10 minutes)

- Welcome participants and set a positive and engaging atmosphere.
- Briefly introduce the workshop's objectives, highlighting the importance of financial literacy for everyone's well-being.
- Share a relatable anecdote or statistic that underscores the significance of understanding personal finances.

Understanding Financial Literacy (15 minutes)

- Define financial literacy and its relevance in modern life.
- Discuss how financial literacy empowers individuals to make informed decisions regarding money matters.



Basic Concepts of Money Management (20 minutes)

- Present key concepts of money management:
 - Budgeting: Explain the importance of creating a budget to track income and expenses.
 - Saving: Discuss the value of setting aside a portion of income for future needs and emergencies.
 - Spending Wisely: Address strategies for making thoughtful purchasing decisions.

Introduction to Banking (20 minutes)

- Provide an overview of banking services and their benefits:
 - Opening a Bank Account: Discuss different types of bank accounts and their purposes.
 - Saving vs. Checking Accounts: Explain the differences between these types of accounts.
 - Online Banking: Highlight the convenience of managing finances through digital platforms.

Break (10 minutes)

Interactive Group Activity: Budgeting Exercise (30 minutes)

- Divide participants into small groups.
- Provide each group with a fictional income and expense scenario.
- Participants will create a budget based on the given scenario, emphasizing wise allocation of funds.
- Groups will share their budgets and discuss their choices with the larger group.

Understanding Credit and Debt (20 minutes)

- Introduce the concepts of credit and debt:
 - Credit Cards: Explain how credit cards work and the importance of responsible usage.
 - Loans: Discuss the types of loans and the importance of understanding interest rates.

Goal Setting and Financial Planning (15 minutes)

- Discuss the significance of setting financial goals and creating a plan to achieve them:
 - Short-Term and Long-Term Goals: Address the importance of both immediate and future financial objectives.
 - Emergency Fund: Explain the purpose of having an emergency fund for unexpected expenses.

Q&A and Discussion (15 minutes)

• Open the floor for participants to ask questions, share their experiences, and seek advice on financial matters.

Action Plan and Closing (10 minutes)

- Encourage participants to develop a personal financial action plan based on the workshop's concepts.
- Summarize the key takeaways from the workshop, emphasizing the value of basic financial literacy for making informed decisions.
- Express gratitude to the participants for their active engagement and commitment to improving their financial literacy.

By the end of this workshop, participants will have gained a solid understanding of fundamental financial concepts and skills. They will be equipped with the knowledge and tools to make informed decisions about budgeting, saving, spending, and managing credit, setting them on the path to improved financial well-being.

B4. WORKSHOP TITLE: EMPOWERING YOUTH WITH ESSENTIAL FINANCIAL SKILLS

Introduction:

Empowering youth with essential financial skills is crucial for their personal and professional development. You have the opportunity to equip young people with the knowledge and tools they need to make informed financial decisions and build a secure future. In this section of the tutorial, we will explore the significance of empowering youth with essential financial skills and provide practical guidance on how to achieve this goal.



Workshop Objectives:

- 1. To provide adults with the tools and knowledge to empower youth with essential financial skills.
- 2. To explore effective ways of teaching financial concepts to young individuals.
- 3. To equip participants with strategies for fostering financial literacy and responsibility among youth.

Agenda:

Introduction (10 minutes)

- Welcome participants and create an engaging and collaborative atmosphere.
- Briefly introduce the workshop's objectives, highlighting the importance of equipping young individuals with financial skills.
- Share a relevant story or statistic that underscores the significance of financial education for youth.

Understanding Youth Financial Needs (15 minutes)

- Discuss the unique financial challenges and needs faced by young individuals:
- Budgeting for Education: Address the costs associated with higher education and the importance of planning.
- Saving and Investing Early: Explain the benefits of starting to save and invest at a young age.
- Managing Debt: Discuss potential pitfalls of early credit card usage and the importance of responsible borrowing.



Effective Strategies for Teaching Financial Literacy (20 minutes)

- Present strategies for effectively teaching financial concepts to youth:
 - Interactive Activities: Highlight the value of hands-on activities to illustrate financial principles.
 - Real-Life Scenarios: Explain how using relatable scenarios can make financial concepts more tangible.
 - Gamification: Discuss the use of games to engage youth and teach financial concepts.

Building a Foundation for Financial Literacy (20 minutes)

- Discuss fundamental financial concepts that youth should understand:
 - Earning Income: Explain the importance of various income sources and the concept of earning potential.
 - Budgeting and Saving: Address the significance of budgeting and setting aside money for future needs.
 - Banking and Saving Accounts: Discuss how to open and manage bank accounts for safekeeping of funds.

Break (10 minutes)

Interactive Group Activity: Designing a Youth-Focused Financial Activity (30 minutes)

- Divide participants into small groups.
- Assign each group a financial concept (e.g., budgeting, saving, investing).
- In their groups, participants will design a creative activity to teach that concept to youth.
- Groups will present their activity ideas, encouraging collaboration and knowledge sharing.

Introducing Responsible Credit Usage (20 minutes)

- Discuss the basics of credit and how to introduce it to youth:
 - Credit Cards and Loans: Explain how credit works and its potential benefits and risks.
 - Importance of Credit Score: Address how credit scores impact future financial opportunities.

Fostering Financial Responsibility (15 minutes)

- Discuss strategies for nurturing financial responsibility among youth:
 - Setting Goals: Highlight the role of goal-setting in guiding financial decisions.
 - Practicing Delayed Gratification: Explain how teaching patience can lead to better financial choices.
 - Encouraging Open Communication: Address the importance of discussing money matters openly and honestly.

Q&A and Discussion (15 minutes)

• Open the floor for participants to ask questions, share their experiences, and seek advice on empowering youth with financial skills.

Action Plan and Closing (10 minutes)

- Encourage participants to develop a plan for implementing financial education strategies with youth.
- Summarize the key takeaways from the workshop, emphasizing the potential impact of equipping youth with financial knowledge.
- Express gratitude to the participants for their active engagement and commitment to empowering the next generation.

By the end of this workshop, participants will have gained valuable insights and strategies for empowering youth with essential financial skills. They will be equipped with practical tools to effectively teach financial concepts and encourage responsible financial habits among young individuals, setting them on the path to financial success.

C4. WORKSHOP TITLE: PROVIDING GUIDANCE ON BUDGETING, SAVING, AND RESPONSIBLE SPENDING

Introduction:

Your role in providing guidance on budgeting, saving, and responsible spending is crucial for empowering young people with essential financial skills. This section of the tutorial aims to equip youth with practical knowledge and strategies to effectively manage their finances, develop healthy spending habits, and work towards their financial goals.



Workshop Objectives:

- 1. To equip adults with practical tools and strategies for effective budgeting, saving, and responsible spending.
- 2. To explore the benefits of these financial practices for long-term financial well-being.
- 3. To empower participants with actionable steps to take control of their finances.


Agenda:

Introduction (10 minutes)

- Welcome participants and set a positive and interactive tone.
- Briefly introduce the workshop's objectives, emphasizing the importance of budgeting, saving, and responsible spending.
- Share a relatable financial anecdote or statistic to highlight the relevance of the topic.

Understanding Budgeting, Saving, and Spending (15 minutes)

- Define budgeting, saving, and responsible spending, explaining their roles in achieving financial goals.
- Discuss the interconnectedness of these practices and how they contribute to financial stability.



Benefits of Budgeting, Saving, and Responsible Spending (20 minutes)

- Present the key benefits of adopting these financial practices:
 - Financial Security: Explain how budgeting and saving create a safety net for unexpected expenses.
 - Goal Achievement: Discuss how these practices help individuals achieve their financial goals.
 - Reduced Stress: Address the impact of responsible spending on reducing financial stress.

Creating a Personal Budget (20 minutes)

- Provide a step-by-step guide to creating a personal budget:
 - Tracking Income and Expenses: Explain how to record all sources of income and expenses.
 - Categorizing Expenses: Discuss the importance of categorizing expenses for clarity.
 - Setting Budget Limits: Address how to allocate funds to different categories and set spending limits.

Break (10 minutes)

Interactive Group Activity: Budgeting Scenario Analysis (30 minutes)

- Divide participants into small groups.
- Assign each group a different budgeting scenario (e.g., monthly income, fixed and variable expenses).
- Groups will analyze the scenario, create a budget, and present their findings to the larger group.

Effective Saving Strategies (20 minutes)

- Discuss practical strategies for effective saving:
 - Automating Savings: Explain the benefits of setting up automatic transfers to a savings account.
 - Emergency Fund: Address the importance of having an emergency fund for unexpected expenses.
 - Goal-Oriented Saving: Highlight the value of setting specific saving goals.

Responsible Spending Habits (15 minutes)

- Present strategies for responsible spending:
 - Prioritizing Needs vs. Wants: Discuss the importance of distinguishing between essential and discretionary expenses.
 - Comparison Shopping: Address how to make informed purchasing decisions through comparison.
 - Avoiding Impulse Buying: Explain the impact of impulsive spending on long-term financial goals.

Q&A and Discussion (15 minutes)

• Open the floor for participants to ask questions, share their experiences, and seek advice on budgeting, saving, and responsible spending.

Action Plan and Closing (10 minutes)


- Encourage participants to develop a personal action plan for implementing budgeting, saving, and responsible spending practices.
- Summarize the key takeaways from the workshop, emphasizing the potential for improved financial well-being.
- Express gratitude to the participants for their active engagement and commitment to taking control of their finances.

By the end of this workshop, participants will have gained practical skills and strategies for effective budgeting, saving, and responsible spending. They will be equipped with actionable steps to make informed financial decisions, ultimately leading to improved financial stability and well-being.

D4. WORKSHOP TITLE: EXPLORING INVESTMENT OPTIONS AND LONG-TERM FINANCIAL PLANNING

Introduction:

Your role in guiding youth towards investment options and long-term financial planning is pivotal in helping them build a secure financial future. This section of the tutorial aims to provide young individuals with a comprehensive understanding of investment opportunities and strategies, empowering them to make informed decisions and plan for their long-term financial goals.



Workshop Objectives:

- 1. To provide adults with an understanding of various investment options and their role in long-term financial planning.
- 2. To equip participants with knowledge to make informed investment decisions.
- 3. To empower participants to develop a comprehensive financial plan for their future.

Agenda:

Introduction (10 minutes)

- Welcome participants and create an engaging and collaborative environment.
- Briefly introduce the workshop's objectives, highlighting the importance of investment and long-term financial planning.
- Share a relevant success story or statistic to emphasize the potential benefits of wise financial decisions.

Importance of Long-Term Financial Planning (15 minutes)

- Discuss the significance of long-term financial planning:
 - Financial Goals: Explain how planning helps individuals achieve their long-term goals.
 - Retirement Planning: Address the importance of building financial security for retirement.
 - Wealth Accumulation: Discuss the role of investment in growing wealth over time.



Understanding Investment Basics (20 minutes)

- Introduce fundamental investment concepts:
 - Risk and Return: Explain the relationship between risk and potential returns.
 - Asset Classes: Discuss the different types of investment assets, such as stocks, bonds, and real estate.
 - Diversification: Highlight the importance of spreading investments across different asset classes.

Exploring Investment Options (20 minutes)

- Present various investment options available to individuals:
 - Stocks: Explain how stocks represent ownership in companies and the potential for capital appreciation.
 - Bonds: Discuss how bonds are debt securities issued by governments or corporations.
 - Mutual Funds and ETFs: Address the benefits of these diversified investment vehicles.
 - Real Estate: Highlight real estate as an option for diversification and potential rental income.

Break (10 minutes)

Interactive Group Activity: Investment Scenario Analysis (30 minutes)

- Divide participants into small groups.
- Provide each group with a hypothetical investment scenario (e.g., investing in stocks, bonds, or real estate).
- Groups will analyze the scenario, discuss the potential risks and rewards, and present their findings to the larger group.

Long-Term Financial Planning Strategies (20 minutes)

- Discuss strategies for effective long-term financial planning:
 - Setting Clear Goals: Address the importance of defining specific financial objectives.
 - Budgeting for Investments: Explain how to allocate funds for investing within a budget.
 - Regular Reassessment: Highlight the need to periodically review and adjust financial plans.

Retirement Planning and Investment (15 minutes)

- Present the concept of retirement planning:
 - Retirement Accounts: Discuss tax-advantaged accounts such as IRAs and 401(k)s.
 - Compound Interest: Explain how the power of compounding can contribute to retirement savings.

Q&A and Discussion (15 minutes)

• Open the floor for participants to ask questions, share their experiences, and seek advice on investment options and long-term financial planning.

Action Plan and Closing (10 minutes)

- Encourage participants to develop a personalized action plan for incorporating investment and long-term financial planning into their lives.
- Summarize the key takeaways from the workshop, emphasizing the potential for securing a financially stable future.
- Express gratitude to the participants for their active engagement and commitment to their financial well-being.

By the end of this workshop, participants will have gained a solid understanding of various investment options and long-term financial planning strategies. They will be equipped with knowledge to make informed investment decisions and develop a comprehensive financial plan that aligns with their future goals and aspirations.